BI 121 Lab 5 Blood Chemistry

.... Heck yeah! Lifetime, personal data again!

I. Attendance

II. Safety in Handling Live Tissue Specimens

- A. Thanks for no food, drink, or gum in lab today!
- B. Wash hands before; 70% ethanol; wash hands after
- C. Handle only your own specimen
- D. Partition & dispose of specimens

III.What's Blood Typing?

- A. ABo System?
- B. Rh or Rhesus factor?
- C. Why important?

IV.Blood Glucose?

- A. What is it?
- **B.** How measured? Blood, urine + GTT
- C. Why important?

No food, drink or gum in lab today! Thanks sincerely!







...Healthy, tasty & fresh, but not in lab!!



PREPARATION



WASH & DRY



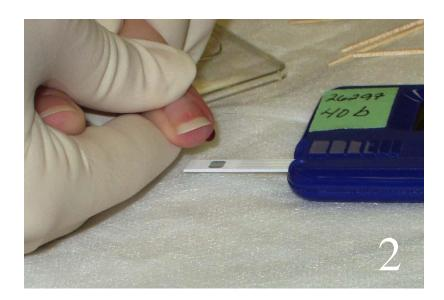
ALCOHOL



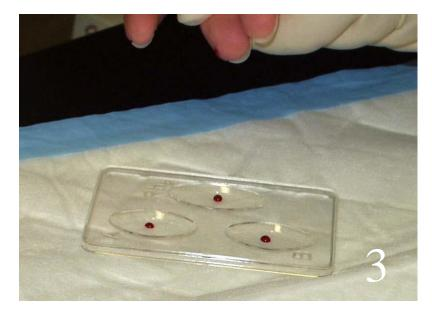




OBTAIN μSAMPLE

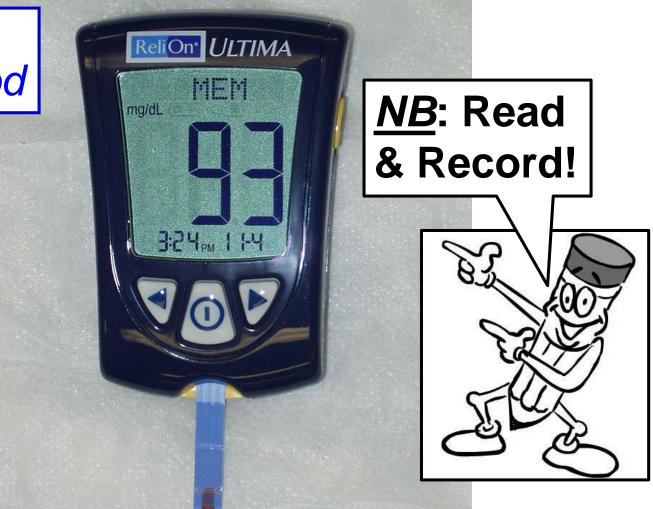


BLOOD GLUCOSE



BLOOD TYPING

<u>Glucose</u>: Sugar in Blood

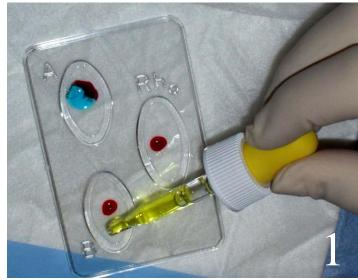


Normal: 70-99

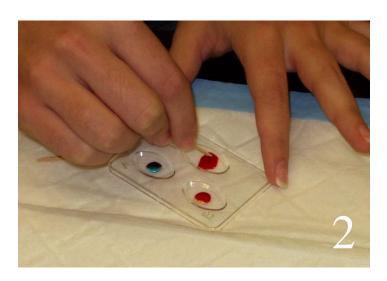
Pre-Diabetes: 100-125

Diabetes: ≥ 126 mg/dL





ADD ANTISERA



MIX W/TOOTHPICKS



READ & RECORD!!





FOLD DIAPER



BLOOD PRODUCTS



REWASH!!

Blood Chem Lab Q?

